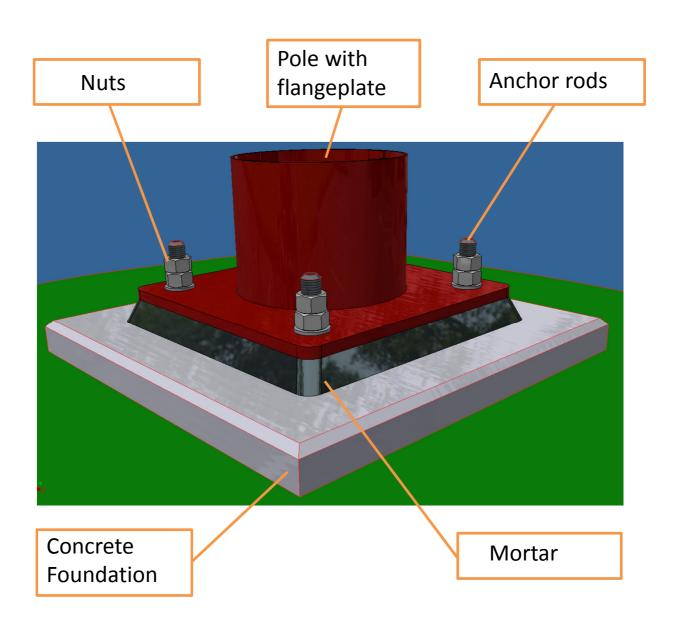
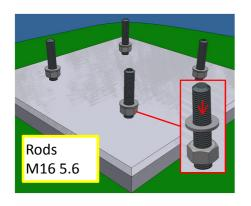


Mounting instruction ProTec Pole with flangeplate



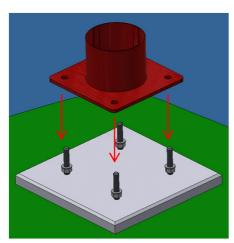







1. Aligning of nuts

Screw the nuts and washers onto anchor rods and level them out horizontally.

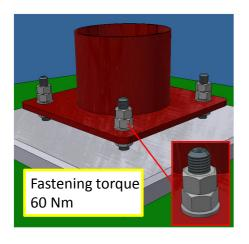


2. Erect pole

Sit flange plate onto levelled out nuts. If necessary, readjust nuts.




3. Screwing of flangeplate



Put one washer and two bolts on each rod and screw them hand-tight.

Fasten with torque wrench at about 60 Nm.







Filling of gap between flangeplate and foundation with low-shrink mortar.

